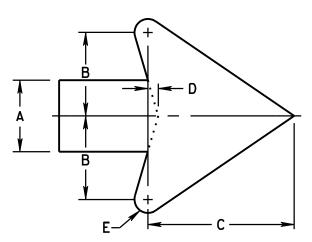
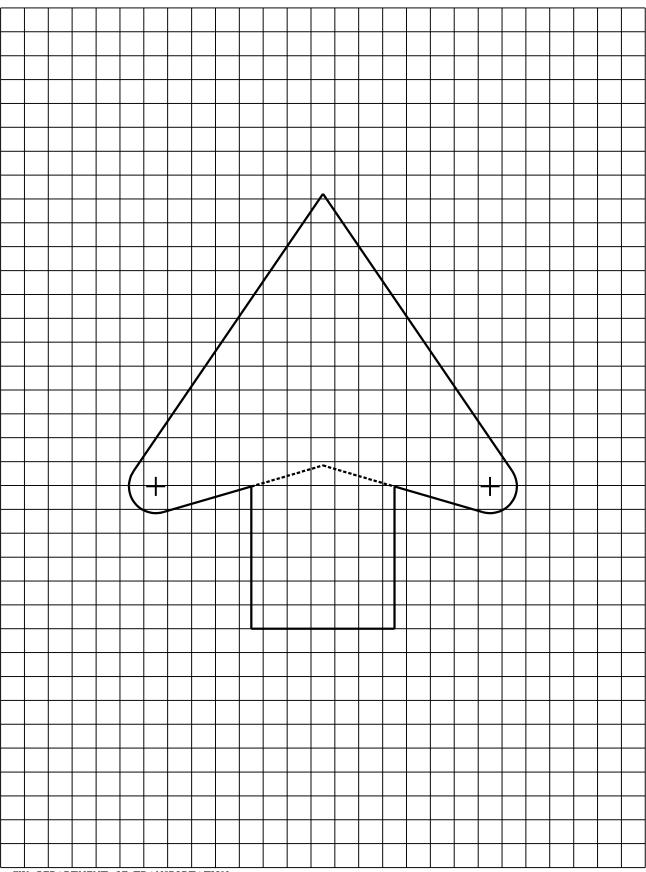
"STANDARD" ARROW DETAIL

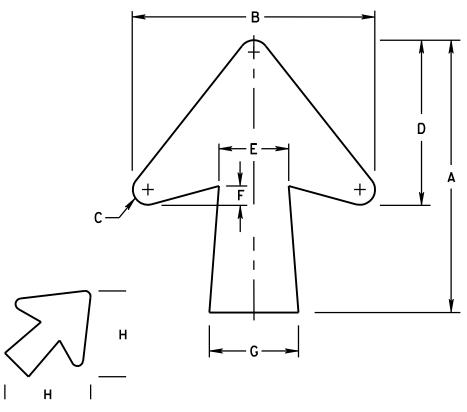


Α	В	С	D	Ε
∛₄	7∕8	11/2	1/8	1/8
15/16	۱ <i>\</i> /۱6	۱ ½	1/8	3∕16
I	۱ 1 <mark>/</mark> 8	2	1/8	3∕16
۱ 1 <mark>/</mark> 8	1 5/16	25/16	3∕16	1/4
11/4	1 7/6	2%	3∕16	1/4
ı½	۱¾	31/16	1/4	5/16
I 5⁄8	۱ ½	35/16	1/4	5/16
۱ % <u>،</u>	۱ ^{۱5} /۱6	31/16	1/4	5/16
۱ ½	2¾6	313/16	5/16	3⁄8
2	25/16	4¼	5/16	3⁄8
21/4	2 5⁄8	41/2	3∕8	‰
2 3⁄8	2 3⁄4	4 13/16	⅔	1/2
21/2	2 1⁄8	5¼6	⅔	1/2
2 5/8	3	5‰	‰	1/2
2 3⁄4	3	5%	‰	%
2 ¹ /16	31/4	5 ¶6	‰	%
3	31/2	6 ¹ /16	‰	5⁄8
31/8	3 5/8	6¾	1/2	5⁄8
33/16	3 1/16	6½	1/2	5⁄8
31/4	3¾	6 %	1/2	5⁄8
35/16	3 [™] ‰	6¾	1/2	"/16
3 3/8	3 7/8	6 <mark>%</mark>	1/2	"/16
31/2	4	7 1⁄8	%	"/16
3∛₄	4 <u>%</u> 6	7 5/8	%	∛4

Α	В	С	D	Ε
3 15/16	41/2	8	5%	¹³ /16
4	4 5 %	8 <mark>1/</mark> 8	5⁄8	¹³ /16
4¼	4 ¾	81⁄4	5⁄8	¹³ /16
4¾ ₆	4 13/16	81⁄2	5⁄8	¹³ /16
41/4	4 1/8	8 5 %	"/16	7∕8
4 3⁄8	5	8 1⁄8	"/16	7⁄8
41⁄2	5¾	9½	"/16	7∕8
4 ¾	51/16	9 5/8	₹4	15/16
4 1⁄8	5 5 %	9 7/8	₹4	I
5	5∛4	101/8	₹4	Ι
51⁄4	6	10 "/ 6	13/16	11/16
5 %	6¼	111/16	13/16	۱ ¹ / ₁₆
51/2	6 3/8	113/16	7∕8	1 1/8
5 ¾	6 5 %	111/16	7∕8	11/8
6	6 1/8	123/16	15/16	1 ³ / ₁₆
61/2	71/2	133/6	I	15/16
7	8	143/16	1 ¹ /16	1 3/8
7 Y2	8 5/8	151⁄4	I ¾6	11/2
7 ¥4	8 ¹⁵ /16	15¾	1 3/16	1%
8	9¾6	161⁄4	11/4	1 5/8
81⁄4	91/2	16∛4	11/4	1 5/8
8 ¾	10 ¹ /16	I7 ∛ 4	1 3/8	13/4
9	103/8	181⁄4	۱ <u>%</u>	1 13/6
9 3/8	101%6	19	۱ ¾	1 7/8



SHORT TAPERED ARROW DETAIL FOR GUIDE SIGNS*



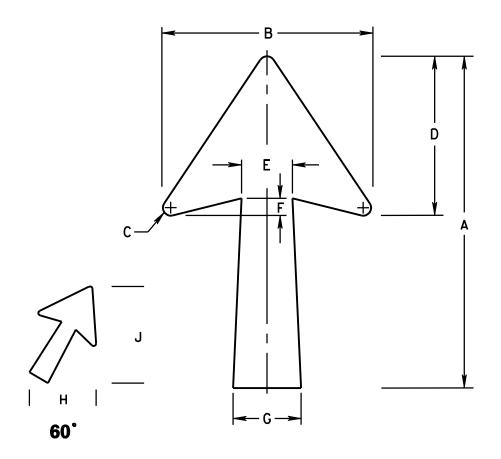


DIMENSIONS (INCHES)

Α	В	С	D	E	F	G	Н	LEGEND
4 1/2	4	1/4	2 ¾	۱ 1⁄8	5/16	۱½	3¾	3C
6 3/8	5 5%	5/16	3 5⁄8	۱ <u>%</u>	7∕/6	۱ ¹⁵ //6	51⁄4	4 UC, 4E
9 5/8	8 ¾	1/2	5 1/6	2 % 6	5⁄8	2 15/16	8	6 UC
12 3⁄4	11/4	5%	7 1⁄4	3 1/8	7∕8	3 7/8	101/2	8 UC, 6E

* - FOR USE ONLY WITH LEGEND SIZES SHOWN AND ONLY AT 0°, 45°, 90°, 135°, AND 180°

LONG TAPERED ARROW DETAIL FOR GUIDE SIGNS*



	DIMENSIONS (INCHES)										
Α	В	С	D	Е	F	G	н	J	LEGEND		
241/4	151/8	13/16	11%	3 ¾	1 5/16	5	151/2	22 3/8	8E,10.67 UC		
291⁄4	181/4	3⁄4	14	4 1/2	1 1/2	6	181/2	26 3⁄4	10E,12E,13.33 UC		

1 3/4

5 3/8

17

Т

DIMENSIONS (INCHES)

* - FOR USE ONLY WITH LEGEND SIZES SHOWN AND ONLY AT 0°, 60°, 90°, 120°, AND 180°

7 1/8

22 5/8

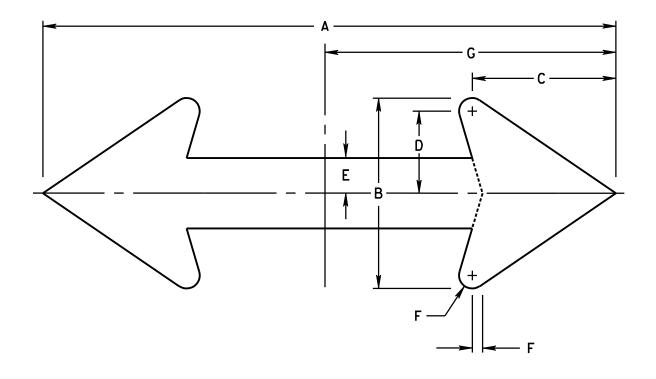
32 3⁄4

16 UC,20 UC

WV DEPARTMENT OF TRANSPORTATION DIVISION OF HIGHWAYS TRAFFIC ENGINEERING DIVISION

35 3/8 22 1/4

DUAL-HEADED ARROW DETAIL*

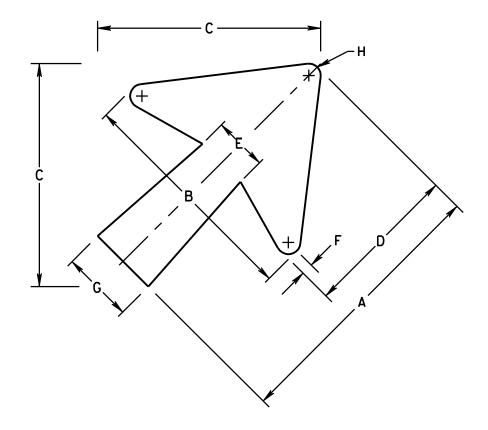


DIMENSIONS (INCHES)

Α	В	C	D	Е	F	G	LEGEND
12	4	3	∛₄	₹⁄4	1/4	6	3C
18	6	41/2	2 5⁄8	۱½	3∕8	9	4 UC,4E
24	8	6	31/2	11/2	1/2	12	6 UC,6E
32	10	7 5/8	45⁄16	I 7/8	%	16	8 UC,8E
36	12	9	51⁄4	21/4	∛₄	18	10.67 UC

* - FOR USE AS DUAL HEADED ARROW ONLY AND ONLY WITH LEGEND SIZES SHOWN.

45° ARROW DETAIL*

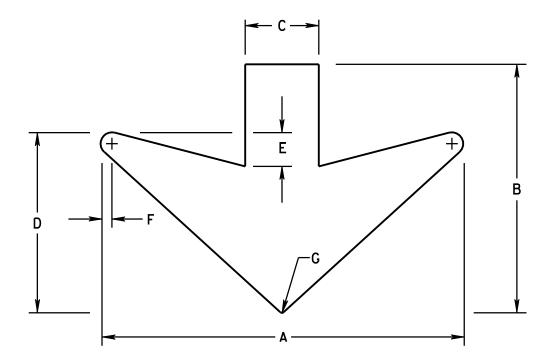


DIMENSIONS (INCHES)

A	В	С	D	E	F	G	Н	LEGEND
171/4	141/2		9 ^I ‰			4 1/2	∛₄	8E,10.67 UC
201/4	171/2	16 5⁄8	¾	4 3⁄8	۱½	5 5%	7∕8	10E,12E,13.33 UC
25	2 7/8	20 3⁄8	141/4	5	I ¾	6 ¾		16 UC,20 UC

* - FOR USE ONLY WITH LEGEND SIZES SHOWN AND ONLY AT 45°, 135°, 225°, AND 315°

"DOWN" ARROW DETAIL

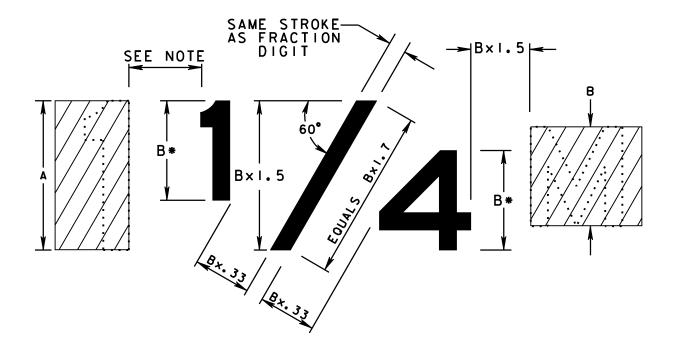


DIMENSIONS (INCHES)

Α	В	С	D	E	F	G	LEGEND
24	161/2	4 7/8	12	2 1⁄4	∛4	3⁄8	8E,IOE,I2E,8 UC, IO.67 UC,I3.33 UC
32	22	6 ½	16	3	I	3/16	16 UC, 20 UC

FOR USE ONLY AS "DOWN" ARROW AND ONLY WITH LEGEND SIZES SHOWN.

FRACTION DETAIL

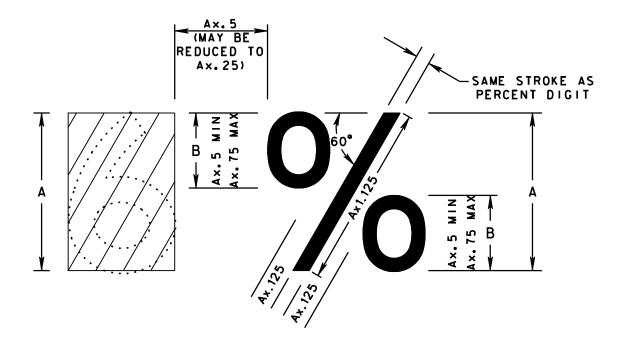


* - Ax.66 OR NEXT LARGER DIGIT

NOTE: IF LETTER PRECEDES FRACTION USE $I\frac{1}{2}$ OF A, IF DIGIT PRECEDES FRACTION USE Ax. 75

USE MUTCD FOR DIGIT AND LETTER SIZE IN RELATION TO FRACTION SIZE.

PERCENT DETAIL



STROKE WIDTH OF PERCENT DIGIT IS EQUAL TO SERIES E OR E (M).

